

BEARING & TOOL CENTRE



Head Office

1st Floor, Vyapar Bhavan, Kadia Kui, Relief Road, Ahmedabad - 380001. Ph:- 079 - 22160386, 65254835, 22134835 Mobile: 7819819941, 9375706649

Ahmedabad Branch

GF-B-14, Jayraj Complex, Nr. Soni ni Chawl, Odhav, Ahmedabad - 382415. Ph:- 079 - 22890202, 65458950, 65404657, 65400202 Mobile : 7878825197, 7819819938, 9375706648

Website: www.bearingtoolcentre.com, www.bearingtoolscentre.com | Email: info@bearingtoolcentre.com

Our Sister Concern: RELIEF SERVICE CENTRE

Repairs, Removal of Jaw Error, Bore Gauge Extension, Instrument Modifications & Spares

Quotation

49 Bore Gauge Inch [Mitutoyo price without dial]

Range – inch	\mathbf{W}	C	D%	L.C.	1. 4-2. 5	0.7 - 2.0	2 – 4	2 – 6
Insize Rs.	12	N		0.0005				
Code					2323-24	-	2323-4	2323-6
Catalog					Page No - 2		Page No - 2	Page No – 2
Baker Rs.	10	Y	15	0.0001		8100		8100
Code						K761		K861
Catalog						Page No - 3		Page No – 3
Baker Rs.	10	Y	15	0.0005		7170		7170
Code						K753		K853
Catalog						Page No – 3		Page No - 3
Mitutoyo Rs.	12	N	5		15670			16652
Code					511-752			511-753
Catalog					Page No – 4,5	·		Page No – 4,5

*** W - Warranty, C - Certificate, D- Discount

Terms & Conditions –

- Goods offered Subject to Prior Sale
- Price Validity: "15 Days from Date of Quotation"
- C.S.T 2% extra against form C. Otherwise 5% without form C For Out of Gujarat Sales only.
- VAT 5% extra for Sales within Gujarat. Prices Ex-Godown Ahmedabad.
- Payment against Proforma Invoice, Packing, Forwarding & Freight extra.
- Bank Detail Kotak Mahindra Bank Ltd.
- Branch Shivranjini
- Bank IFSC Code KKBK 0000 810
- Bank Account No. 08102 00000 2689
- Note While making payment online do mention your Company's name.
- TIN NO 24070901229 , CST No. 24570901229
- We are looking forward to your valued orders.

INSIZE MAKE

DIAL BORE GAGE



Code	Range	Depth	Dial indicator bezel	Anvil type
2322-10	6-10mm	40mm	42mm	A
2322-18	10-18mm	100mm	42mm	В
2322-35	18-35mm	150mm	58mm	С
2322-50	35-50mm	150mm	58mm	D
2322-100	50-100mm	150mm	58mm	D
2322-160	50-160mm	150mm	58mm	D
2322-250	160-250mm	400mm	58mm	D
2322-450	250-450mm	400mm	58mm	D
Code	Range	Depth	Dial indicator be zel	Anvil type
2323-04	0.24-0.4"	1.57"	2.28"	A
2323-07	0.4-0.7"	4"	2.28"	В
2323-15	0.7-1.5"	6"	2.28"	C
2323-24	1,4-2,4"	6"	2.28"	D
2323-4	2-4"	6"	2.28"	D
2323-6	2-6*	6"	2.28"	D
2323-10	6-10"	16"	2.28"	D
2323-16	10-16"	16"	2.28"	D

BAKER MAKE

BORE GAUGE INCH – BAKER

PRODUCT CODE	TYPE	READING	BORE DEPTH	GRADUATION	UNIT RATE ₹
D77039000	K639	0.01 mm	100 mm	0-50-0	6,660.00
D77049000	K641	0.001 inch	4 inch	0-50-0	6,810.00
Range 18 - 50 mm	(0.7" - 2")				
D73059000	K703	0.01 mm	150 mm	0-50-0	6,520.00
D73069000	K709	0.002 mm	150 mm	0-10-0	7,880.00
D73119000	K717	0.001 mm	150 mm	0-100-0	8,090.00
D73079000	K753	0.0005 inch	6 inch	0-25-0	7,170.00
D73089000	K761	0.0001 inch	6 inch	0-50-0	8,100.00
Range 50 - 150 mm	n (2" - 6")				
D75059000	K803	0.01 mm	250 mm	0-50-0	6,520.00
D75069000	K809	0.002 mm	250 mm	0-10-0	7,880.00
D75129000	K817	0.001 mm	250 mm	0-100-0	8,090.00
D75079000	K853	0.0005 inch	10 Inch	0-25-0	7,170.00
D75089000	K861	0.0001 inch	10 inch	0-50-0	8,100.00



TYPE	READING	DEPTH	GRADUATION
	Range: 10 - 18 r	nm (0.4"- 0.7")	700
J639	0.01 mm	100 mm	0-50-0
J641	0.001 inch	4 inch	0-50-0
	Range: 18 - 50	mm (0.7"-2")	70
J703	0.01 mm	175 mm	0-50-0
J709	0.002 mm	175 mm	0-10-0
J753	0.0005 inch	7 inch	0-25-0
J761	0.0001 inch	7 inch	0-50-0
	Range: 50 -150	0 mm (2"-6")	10%
J803	0.01 mm	250 mm	0-50-0
J809	0.002 mm	250 mm	0-10-0
J853	0.0005 inch	10 inch	0-25-0
J861	0.0001 inch	10 inch	0-50-0

MITUTOYO MAKE

Bore Gages

SERIES 511

Mitutoyo offers a complete selection of Bore Gages, all of them with interchangeable anvils and necessary accessories to perform close tolerance ID measurements.



FEATURES

- Most popular Bore Gages.
- Carbide-tipped contact points for
- The dial indicator is fully protected by a rugged cover.
- Optional extension rods can be attached for measuring deep holes.
- Economy Bore Gage Sets are also available.

Technical Data

Accuracy: 5µm Indication stability: 2µm

Graduation: 0.01mm, 0.001mm, .0005 or .0001*

Optional Accessory

953549: 125mm Extension rod for 18-35mm (.7"-1.4") models 953552: 125mm Extension rod for 35-160mm (1.4"-6.5") models

953557: 125mm Extension rod for 160-400mm (6.5"-16") models 953550:

250mm Extension rod for 18-35mm (.7*-1.4") models 953553:

250mm Extension rod for 35-160mm (1.4"-6.5") models

952361: 250mm Extension rod for 160-400mm (6.5"-16") models

500mm Extension rod for 18-35mm (.7*-1.4") models 953551:

953554: 500mm Extension rod for 35-160mm (1.4"-6.5") models

953558: 500mm Extension rod for 160-400mm

(6.5"-16") models 953555: 750mm Extension rod for 35-160mm

(1.4"-6.5") models 750mm Extension rod for 160-400mm

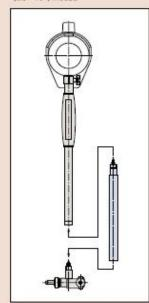
953559: (6.5"-16") models

953556: 1000mm Extension rod for 35-160mm

(1.4"-6.5") models

953560: 1000mm Extension rod for 160-400mm

(6.5"-16") models



Setting ring (See page 122.)

SPECIFICATIONS

Range	Order No.	Probe depth
18 - 35mm	511-167	100mm
35 - 60mm	511-168	150mm
50 - 100mm	511-169	150mm
50 - 150mm	511-170	150mm
100 - 160mm	511-178	150mm
160 - 250mm	511-179	250mm
250 - 400mm	511-180	250mm
18 - 35mm	511-171	100mm
35 - 60mm	511-172	150mm
50 - 100mm	511-173	150mm
50 - 150mm	511-174	150mm
100 - 160mm	511-175	150mm
160 - 250mm	511-176	250mm
250 - 400mm	511-177	250mm

Range	Order No.	Probe depth
.7" - 1.4"	511-163	4*
1.4" - 2.5"	511-164	6*
2'-4'	511-165	6"
2'-6'	511-166	6"
4" - 6.5"	511-187	6'
6.5" - 10 "	511-188	10*
10" - 16"	511-189	10*
.7" - 1.4"	511-159	4*
1.4" - 2.5"	511-160	6"
2'-4'	511-161	6*
2'-6'	511-162	6"
4" - 6.5"	511-184	6"
6.5" - 10"	511-185	10*
10" - 16"	511-186	10*

MIETING Bore Gage Sets			Inch Bore Gage Sets		
Range	Order No.	Number of probes	Range	Order No.	Number of probes
18 - 150mm	511-902	3	.7" - 6"	511-912	3
18 - 150mm	511-901	3	.7" - 6"	511-911	3
0.001mm grad (w/ 210958-10		nm graduation 0465B)	0.001mm g (w/ 29235B		.01mm graduation w/ 292258)

DA	DE	\mathbf{C}	LICE	C

The dial bore gauge is one of the most accurate tools for measuring a cylindrical bore or for checking a bore for out-of-roundness or taper. The gauge does not give a direct measurement. It identifies the amount of deviation from a preset size or the amount of deviation from one part of the bore to another. A master ring gauge, outside micrometer, or vernier caliper can be used to preset the gauge. Figure 2-6 shows a typical bore gauge.

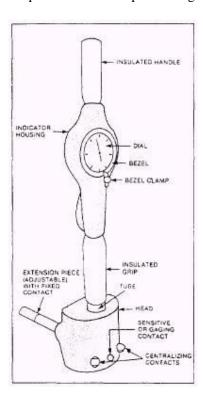


Figure 2-6.—Typical bore gauge.

Most bore gauges consist of a dial indicator, extension pieces, bezel and locknut, spring-loaded guide, and sensor button.

Before you start a measuring procedure, expose both the bore gauge and the master ring gauge, or any other tools used to preset the bore gauge, and the part to be measured to the same work place environment for one hour. If you fail to do this, a temperature differential may cause your readings to be inaccurate. When you use the bore gauge, touch only its insulated handle.

The gauge has two stationary spring-loaded points and an adjustable point to permit a variation in range. These points are evenly spaced to allow accurate centering of the tool in the bore. A fourth point, the tip of the dial indicator, is located between the two stationary points. By simply rocking the tool in the bore, you can observe the amount of variation on the dial. Figure 2-7 shows a bore gauge inside a bore being moved in a gentle rocking motion. Always follow the bore gauge manufacturer's operating manual. Measure the bore and mark the areas you measure. A good




Figure 2-7.—Measuring a bore with a bore gauge.

practice is to check the bore gauge in the standard after you take each set of measurements to ensure that readings are accurate.