
137 -	Gauges	Disc	Degree	Degree	Degree	Degree	Degree Prot	Degree Prot
2		%	Prot	Prot	Prot	Prot		
			180 deg	180 deg	180 deg	180 deg	Heavy Duty	Heavy Duty
							6"	8"
Model			1501	1502	1501 A	1502 B	DP-HD-6	DP-HD-8
Rs.		30	230	230	255	255	525	745
Calibration Rs.		30	500	500	500	500	500	500

DEGREE PROTRACTOR ("D" HEAD), MODEL - 1501




STAINLESS STEEL DEGREE PROTRACTOR (D- HEAD)

For Machinists, Draughtsmen, layout men & other mechanics. Protractor has easy etched reading graduations from 0° to 180° on opposite directions

- ELEGANT DESIGN
- ACCURATE GRADUATION
- POLISHED FINISH

DEGREE PROTRACTOR (SQUARE HEAD), MODEL - 1502




STAINLESS STEEL DEGREE PROTECTOR (SQUARE - HEAD)

For Machinists, Draughtsmen, layout men & other mechanics. Protractor has easy etched reading graduations from 0° to 180° on opposite directions

- ELEGANT DESIGN
- ACCURATE GRADUATION
- POLISHED FINISH

PDF created with pdfFactory Pro trial version www.pdffactory.com

PROTRACTOR CUM DEPTH GAUGE ("D" - HEAD), MODEL - 1501 A




PROTRACTOR CUM DEPTH GAUGE (D - HEAD)

For Machinists, Draughtsmen, layout men & other mechanics. Protractor has easy etched reading graduations from 0° to 180° on opposite directions. The protractor also includes depth gauge scale for measuring the depth

- ELEGANT DESIGN
- ACCURATE GRADUATION
- POLISHED FINISH

PROTRACTOR CUM DEPTH GAUGE (SQUARE HEAD), MODEL -1502-B




PROTRACTOR CUM DEPTH GAUGE (SQUARE - HEAD)

For Machinists, Draughtsmen, layout men & other mechanics. Protractor has easy etched reading graduations from 0° to 180° on opposite directions. The protractor also includes depth gauge scale for measuring the depth

- ELEGANT DESIGN
- ACCURATE GRADUATION
- POLISHED FINISH

DEGREE PROTRACTOR HEAVY DUTY (MODEL DP - HD)



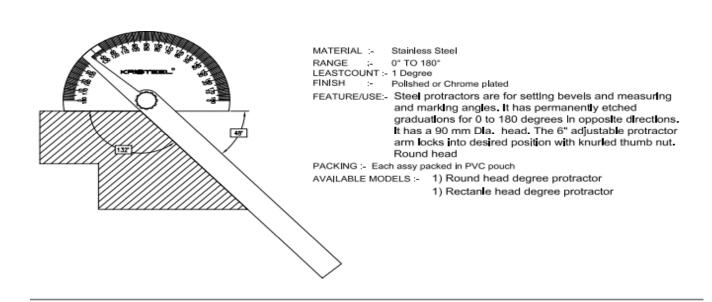
DEGREE PROTRACTOR GAUGE HEAVY DUTY

Heavy duty protractor with hollow base. Handy tool for easy marking on works piece in tool room & machine.

Model	Arm Length
DP-HD6	150 mm
DP-HD8	200 mm

DEGREE PROTRACTOR

KRISTEEL"-Shinwa



PROTRACTOR CUM DEPTH GAUGE



MATERIAL:- Stainless Steel RANGE:- 0° TO 180° LEASTCOUNT:- 1 Degree

FINISH : Pollshed or Chrome plated

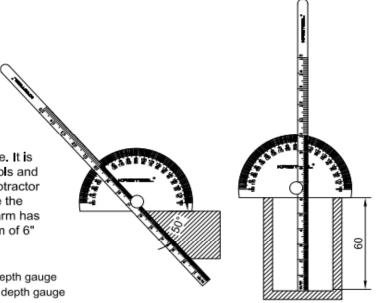
FEATURE/USE:-

This is a useful tool that serves a dual purpose. It is used as a protractor for checking angles on tools and workpieces. By loosening a knurled nut the protractor arm will slide allowing it to be used to measure the depth of small boxes and other projects. The arm has a scale on it enabling it to measure a maximum of 6" deep. The protractor body measures 3" wide.

PACKING: Each assy packed in PVC pouch


AVAILABLE MODELS: 1) Round head protractor depth gauge

1) Rectanle head protractor depth gauge



137 – 3 Gauges	Centre	Centre	Screw Cutting	
Model	1507 A	1507 B	1508	
Rs.	65	65	65	
Discount	30%	30%	30%	

CENTRE GAUGES 55° (MODEL – 1507 A)





A- 55° CENTRE GAUGE B - 60° CENTRE GAUGE

- 1 Made of Steel
- 2 Graduations is both British & Metric System

PDF created with pdfFactory Pro trial version www.pdffactory.com